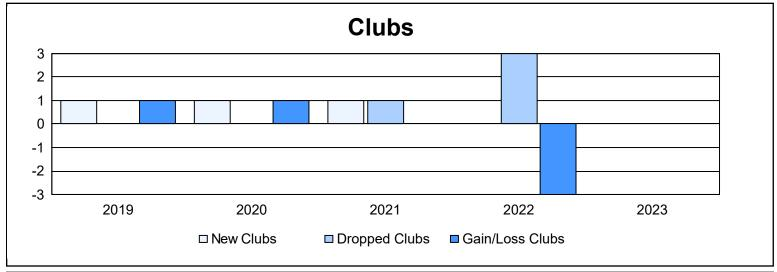
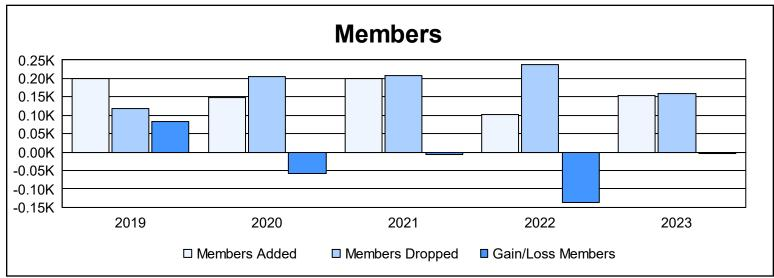
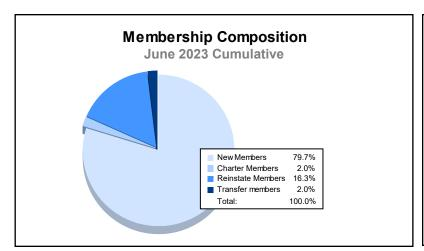
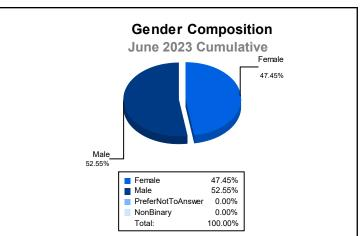
District 5M 10 As of June 2023 Cumulative

Year	New Clubs	Dropped Clubs	Gain/ Loss Clubs	New Members	Charter Members	Reinstate Members	Transfer Members	Total Member Added	Total Members Dropped	Gain/ Loss Members
2018-2019	1	0	1	174	22	4	1	201	119	82
2019-2020	1	0	1	109	24	6	8	147	206	-59
2020-2021	1	1	0	102	72	25	2	201	207	-6
2021-2022	0	3	-3	90	1	5	5	101	238	-137
2022-2023	0	0	0	122	3	25	3	153	158	-5
Average	1	1	0	119	24	13	4	161	186	-25









MBR0065 Page 2 of 2 2/9/2024 1:25:53PM